IF YOU DO NOT ALREADY RECEIVE EMAILS FROM US (newsletter, announcements, etc) USE THESE INSTRUCTIONS!!!

STEP 1 – CLICK ON THE LINK TO CREATE AN ACCOUNT

Create an account to start fundraising.	Please click "Create New Account
Already have an account? Login Name:	
Password:	
Keep me signed in.	
Log In	

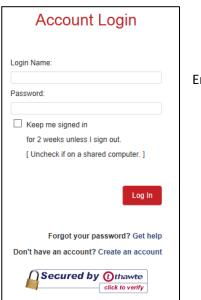
It will take you to this screen.

	Create Fundraiser Account
 First Name: Last Name: 	
• Email:	
* Login Name:	
Login Password:	
Retype Password:	

Enter your first name, last name & email address

Create a login name & password on this screen. Note that each must be at least 6 characters.

After you submit your information, the next screen will give you a login link.



Enter your new login name and password.


STEP 2 – WELCOME TO AUTISM YORK

After logging in, it will take you to our donation, email and event home page (the first screen shot below) <u>**OR**</u> to the Social Fundraising Overview page (the second screen shot below).

From this screen you can update your contact information, make donations, register for events and create/manage your Walk team. Click on the icon marked "My Walk Fundraising Page".

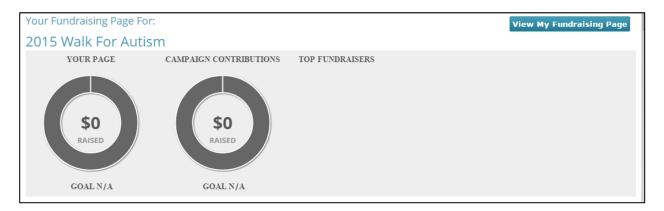


From this screen, use the drop down arrow to select "2015 Walk for Autism". Then click "Create Page".



STEP 3 – SET UP YOUR TEAM PAGE

This is what the top of your screen will look like. <u>There is nothing to do here.</u> It simply will show your progress from now until the Walk.



Scroll down the page and the "Page Content" tab is where you will enter information for your Team Page.

Page Content Share My Page Donation	Event Registrations	Comments
Page Content		
Manage your personal fundraising page.		
Fundraising Page Title:	Cindy Ward's Fun	ndraising Page
Your Fundraising Goal *:	\$ 0.00	
Current Photo:	Upload a personal p	photo to your fundraising page.
(No Photo)	Select File No file	choosen
	Upload	

The "Fundraising Page Title" is your TEAM NAME.

<u>Please consider this when creating a team name</u> – we highly recommend that you do NOT use a team name that is similar to one that already exists. For example, if there is already a "Team Joe", please do not use "Joe's Team" or "Joe". This makes is more difficult to match up donations received in the Fundraising room to the correct team. Try to use a name that will make it easy for family, friends and friends of friends to recognize.

Select a fundraising goal.

Upload a photo for your team page. Photos must be a "gif" or "jpg" file type to upload.

M	ly Page Content:	
	🗏 Source 🛷 🖹 🍋 🍓 🍘 🦘 🏕 🌺 🧱 📰 🥙 🎸 🕸 - 🖪 I U	
] 王 王 王 宝 宝 重 🏽 🎒 🔝 📰 Format 🔻 Font 🔍 Size 🔍 🗛 🖉 🔯 😰	<u>_</u>
	1	
		//.
	Save	

The above part of the screen is where you can enter text for your team webpage. This is where you can share a condensed version of your story and why you raise money through the Walk. Save your longer version for your emails or letters to friends and family. You can also use this space to highlight any special fundraising efforts you are doing.

Press "Save" once you are finished.

The "Share My Page" Tab displays the links to use when sharing your team page via email, Facebook, etc.

Page Content	Share My Page	Donations	Event Registrations	Comments
My Fund	raising Page	_		
-	indraising page by		ect link.	
Donation Lin Event Registr	1	://secure.autisr	nyork.org/campaign.js	sp?campaign=7&fundraiser=3321&team=6&
2014 Walk fo	r Autism https	://secure.autisn	nyork.org/eventRegist	tration.jsp?campaign=7&fundraiser=3321&event=1&
Social Me	edia			
	ks to share your	page with your pe	rsonal network.	
f У	X in			

The "Donations" Tab displays all donations to date for your team.

e Content Share My	Page Donations	Event Registrations (Comments	
Aanage Donatior	ns			
/iew donations, export th	hem to CSV, or hide the	em from displaying on your	fundraising page.	
·····				
				Export to CSV
				Export to CSV
Donation List				Export to CSV
Donation List	Amount	Date	Comments	
	Amount	Date	Comments	

The "Event Registrations" tab displays the people that have signed up to walk with your team at the event.

ige Content Share My Page	Donations	Event Registrations	Comments			
View Event Registrati	ons					
If this fundraising campaign is	associated with an e	event, you can view eve	ent registrants who credit y	u with their registration.		
If this fundraising campaign is	associated with an e	event, you can view eve	ent registrants who credit y	u with their registration.		
If this fundraising campaign is	associated with an e	event, you can view eve	ent registrants who credit y	u with their registration.		0
	associated with an e		ent registrants who credit y Registrant	u with their registration.	Attendees	0

The "Comments" tab displays comments that people have left for your team when donating or registering.

ige Content	Share My Page	Donations	Event Registrations	Comments			
Commer	its						
Turn the corr	ments section of yo	ur fundraising p	age on or off. If you turn	comments off, they wi	I be saved but not visible to the put	blic.	
ON							
Managa	Commente						
wanage	Comments						
Donation Cor	nment List						0
	Donor		Comment		Date	Action	
No records to	view						

STEP 4 – START FUNDRAISING!

Your team page is now ready to go! Share your page with friends and family to gain support both financially and to walk with you on April 11th.

A variety of fundraising ideas and tools is available on the Walk website. Simply click on "Team Toolkit" on the Walk Home page.

TROPHY & MEDAL INFORMATION

Trophies will be awarded to the Top 3 Fundraiser Teams in these categories:

- Friends & Family*
- Organizations

The total fundraising amount earned by a team will be calculated using all donations received by 2pm on the day of the walk (April 11th). Unfortunately, we cannot include donations received after that time in your team total for the trophies.

The trophy presentation starts at 2:30pm on the day of the Walk in the main lobby.

Medals are guaranteed to be awarded to teams (one per team) that raise \$50 or more through Saturday, April 11th.

Star Fundraiser trophies will be awarded to teams (one per team) that raise \$400 or more through Saturday, April 11th. (new for 2015!)

Medals and Star Fundraiser trophies can be picked up the day of the Walk in the Fundraising Room. The Team Captain should report to this room during the day and request their medal.

*Friends & Family teams of Autism York Board members are not eligible for trophies.